







PONDER! After Jesus died and rose again, He visited with His friends one last time (Luke 24:36-48). He sat and ate with them and He helped them believe. We know about Jesus and His miracles because the Bible tells us about them. Whose words are in the Bible? (God's words.)

PRAY! Pray this prayer each day this week: "Lord Jesus, thank You for helping us understand that You are the One whom God sent to save us. Help me tell others about Your miracles. Amen."

PLAY! What is your favorite miracle? Read it in your Bible. Tell a friend the story. You can draw a picture or act out the story with them.

BIBLE MEMORY VERSE

"Everyone

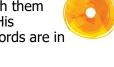


(each) Hold up left fist with thumb pointing up. Move the thumb of right fist down the backside of the left fist. (one) Then, hold up index finger of right hand. (call (give name)) Make "H" handshape on both hands by holding pointer finger and middle finger together. Tap one "H" handshape on top of the other. (Lord) Make "L" shape with right index finger and thumb. Move "L" from left shoulder to right hip as a royal sash. will be saved." (saved) Fists begin crossed in front of chest and then pull apart, ending with both fists facing outward. Hold hands open, as if holding a Bible.

GOW Ages 2-3 U4L21

GOW Ages 2-3 U4L21

PONDER! After Jesus died and rose again, He visited with His friends one last time (Luke 24:36-48). He sat and ate with them and He helped them believe. We know about Jesus and His miracles because the Bible tells us about them. Whose words are in the Bible? (God's words.)



PRAY! Pray this prayer each day this week: "Lord Jesus, thank You for helping us understand that You are the One whom God sent to save us. Help me tell others about Your miracles. Amen."

PLAY! What is your favorite miracle? Read it in your Bible. Tell a friend the story. You can draw a picture or act out the story with them.

BIBLE MEMORY VERSE

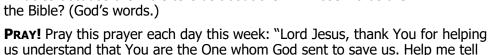
"Everyone



(each) Hold up left fist with thumb pointing up. Move the thumb of right fist down the backside of the left fist. (one) Then, hold up index finger of right hand. (call (give name)) Make "H" handshape on both hands by holding pointer finger and middle finger together. Tap one "H" handshape on top of the other. (Lord) Make "L" shape with right index finger and thumb. Move "L" from left shoulder to right hip as a royal sash. will be saved." (saved) Fists begin crossed in front of chest and then pull apart, ending with both fists facing outward. Hold hands open, as if holding a Bible.

GOW Ages 2-3 U4L21

PONDER! After Jesus died and rose again, He visited with His friends one last time (Luke 24:36-48). He sat and ate with them and He helped them believe. We know about Jesus and His miracles because the Bible tells us about them. Whose words are in the Bible? (God's words.)



PLAY! What is your favorite miracle? Read it in your Bible. Tell a friend the story. You can draw a picture or act out the story with them.

BIBLE MEMORY VERSE

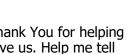
"Everyone

others about Your miracles, Amen."



(each) Hold up left fist with thumb pointing up. Move the thumb of right fist down the backside of the left fist. (one) Then, hold up index finger of right hand. (call (give name)) Make "H" handshape on both hands by holding pointer finger and middle finger together. Tap one "H" handshape on top of the other. (Lord) Make "L" shape with right index finger and thumb. Move "L" from left shoulder to right hip as a royal sash. will be saved." (saved) Fists begin crossed in front of chest and then pull apart, ending with both fists facing outward. Hold hands open, as if holding a Bible.

PONDER! After Jesus died and rose again, He visited with His friends one last time (Luke 24:36-48). He sat and ate with them and He helped them believe. We know about Jesus and His miracles because the Bible tells us about them. Whose words are in the Bible? (God's words.)



PRAY! Pray this prayer each day this week: "Lord Jesus, thank You for helping us understand that You are the One whom God sent to save us. Help me tell others about Your miracles, Amen."

PLAY! What is your favorite miracle? Read it in your Bible. Tell a friend the story. You can draw a picture or act out the story with them.

BIBLE MEMORY VERSE

"Everyone



(each) Hold up left fist with thumb pointing up. Move the thumb of right fist down the backside of the left fist. (one) Then, hold up index finger of right hand. (call (give name)) Make "H" handshape on both hands by holding pointer finger and middle finger together. Tap one "H" handshape on top of the other. (Lord) Make "L" shape with right index finger and thumb. Move "L" from left shoulder to right hip as a royal sash. (saved) Fists begin crossed in front of chest and then pull apart, ending with both fists facing outward. Hold hands open, as if holding a Bible.

GOW Ages 2-3 U4L21